

24001

PRODUCTION LINE FOR UPRIGHTS



PRODUCTION LINE FOR UPRIGHTS

MACHINES


8002C	1 MOTORIZED DECOILER 3 t	
	Motorized decoiler hydraulic opening 3 t	
P2	2 STRAIGHTENER FEEDER WITH 9 ROLLS	
P5	3 HYDRAULIC PUNCHING BENCH	
	Hydraulic punching bench w. partial precut - dies for holes Ø 8,5 & 2 mm	
240 504	4 ROLL FORMING LINE PME TYPE	
240.50A		

28302C 6 CUTTING UNIT LA 200 PRST-LA200-SS

5 SERIES OF FORMING ROLLS

169 7 UNLOADING BENCH WITH CHUTE

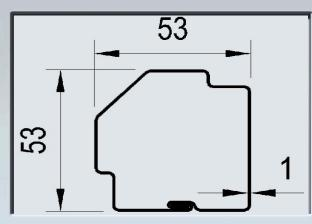
251-252 8 CONTROL DESK W. ELECTRICAL INSTALLATION



Finished product



Finished product coming out on unloading bench



53501

Drawing of product-section

PM 585 ntegrappe (10) tall
PM 585 ntegrappe (10) tall
PM 585 ntegrappe (10) tall
Vig 030 39 04 15 74505
Tel +34 39 04 no into
Tel + 44 pm eng. into
pm@pm.eng. into

PIEMME



PRODUCTION LINE FOR UPRIGHTS



The production line for uprights for machines production of air conditioning is made up from a decoiler 3t, followed by a straightener-feeder with 9 rolls which supplies the material to a punching bench where all the necessary pre-shearing is carried out.

The following roll forming line PME 50/500/24 passages forms definitively the product, after the cutting die cuts to

the desired measure the product, which is sent to the unloading bench (complete with extractor) to bring it out of the line.









Material: galvanized, pre-painted		
Thickness	1	mm
Useful width	300	mm
Decoiler capacity	3	t
	15	m/min
		_
Line direction: from right to left		_
Line colour:	5015	RAL

View of the line







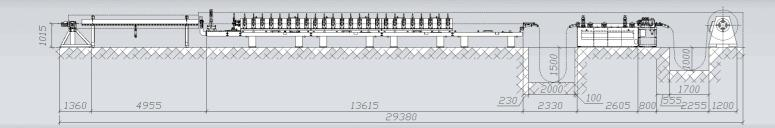


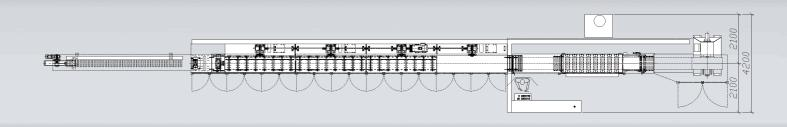
Detail rolls

Detail cutting die

Detail of motorisation

Detail control desk





53501